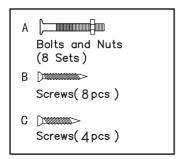
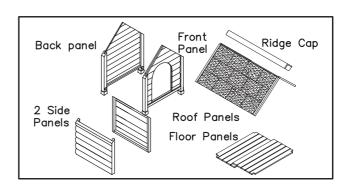
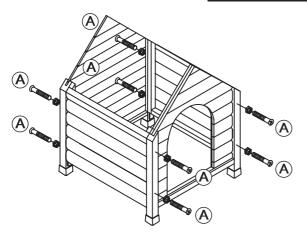
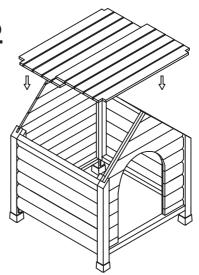
DOG HOUSE ASSEMBLY INSTRUCTIONS



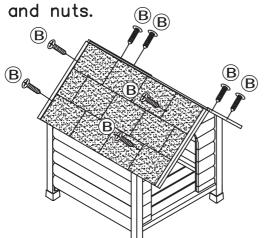


Simple Set-Up

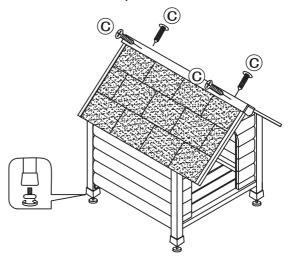




Step 1: Secure Side Panels with bolts and nuts.



Step 2: Drop in floor.



Step 3: Attach roofs and secure with screws.

Step 4
Secure ridge cap onto roof with screws
and attach name badge with nails.